Fall Turkey Gnome



Instructions:

- Cutout the pattern, line it up with the correct color, and trace each piece.
- Cut out the traced pieces of felt. (See picture 1)
- Take the belt and the buckle cutouts. Cut slits along any 2 opposite sides of the buckle cutouts. Insert the belt through the slits to make the belt pattern. (See picture 2)
- Place the belt pattern on the hat cutout and glue them together.
 (See picture 3)
- Place the nose cutout on top of the mustache cutout and then place that stack on the top edge of the beard cutout glue them all together. (See picture 4)




Supplies included to make one (1) Décor:

- Template
- Felt: Red, orange, yellow, brown, black, and grey

NOT INCLUDED in your kit:

- Hot glue
- Scissors
- •









- Place the beard onto the shirt cutout. Then place the hat on top, just barely covering the top edge of the beard cutout.
- Now, glue along the bottom line of the hat, so the beard stack, shirt, and hat are joined together. (See picture 5)
- Glue the gnome's head onto one of the body cutouts. (See picture 5)
- Glue the second body cutout to the back of the gnome. (Glue around all of the edges except for the very bottom of the gnome!)
 (See picture 6)
- Slip the shoe cutouts between the two gnome body cutouts. Glue the two body cutouts together. (See picture 6)
- Cut out an arch shaped base from scrap felt for the tail feathers.
 (See picture 7)
- Arrange the feathers in a pattern you like and glue to the arch. (See picture 8)
- Glue the feathers behind the head of your gnome. (See picture 9)

We'd love to see how your project turns out! Share your photos by sending us an email at hartfordpl@hartfordlibrary.org or posting them to our Facebook or Instagram pages.

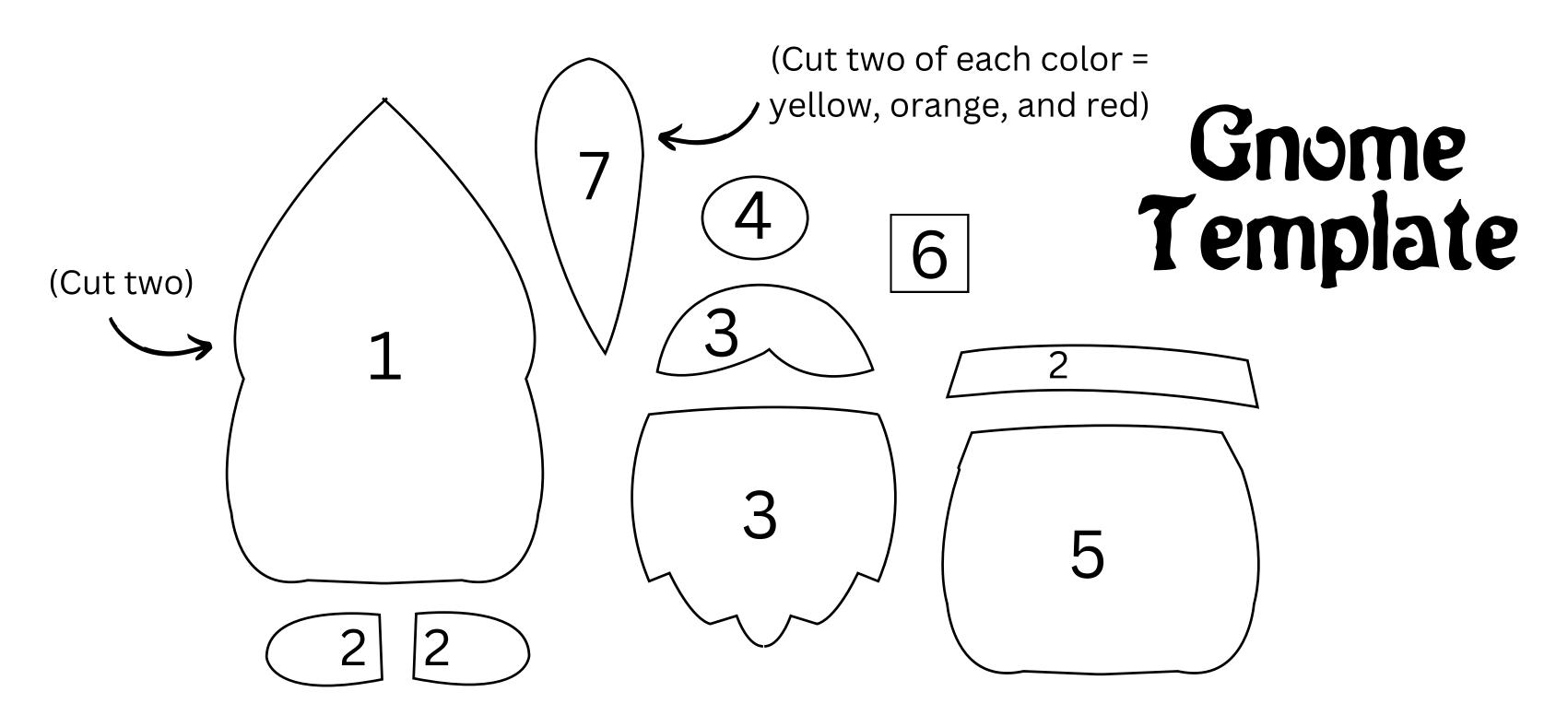






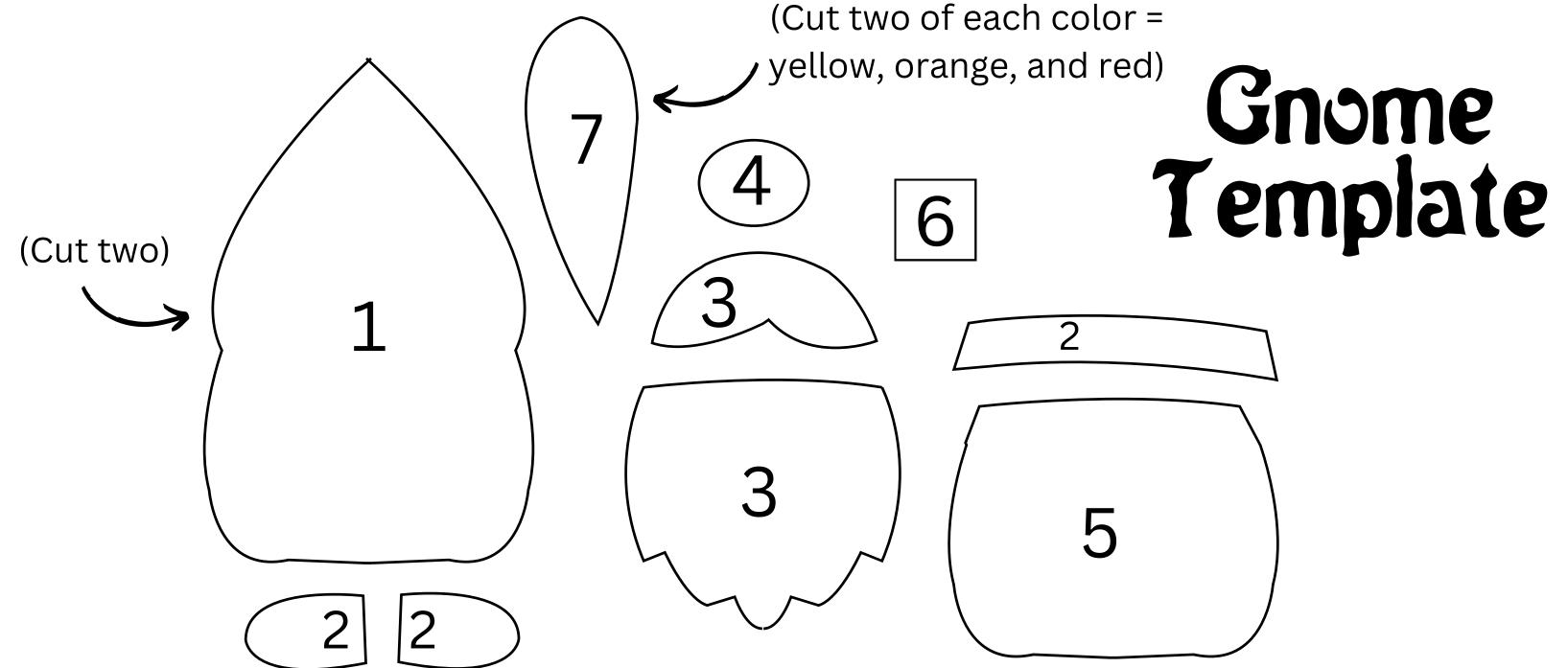






- 1. Body = Brown felt
- 2. Feet and Belt = Black felt
- 3. Beard = Grey felt
- 4. Nose = Tan felt

5. Shirt = Orange felt 6. Belt Buckle = Yellow felt 7. Feathers = Mixed color felt



- 1. Body = Brown felt 2. Feet and Belt = Black felt 3. Beard = Grey felt 4. Nose = Tan felt
- 5. Shirt = Orange felt 6. Belt Buckle = Yellow felt
- 7. Feathers = Mixed color felt